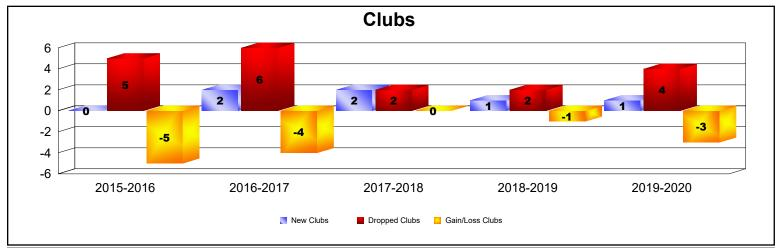
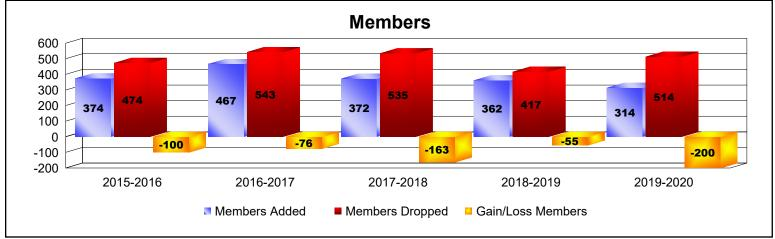
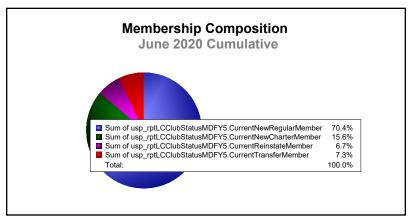
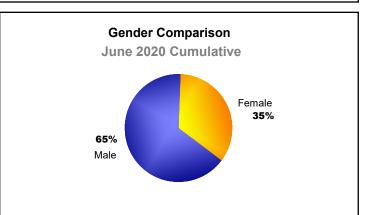
## **Multiple District 29**

Year	New Clubs	Dropped Clubs	Gain/ Loss Clubs	New Members	Charter Members	Reinstate Members	Transfer Members	Total Member Added	Total Members Dropped	Gain/ Loss Members
2015-2016	0	5	-5	350	1	9	14	374	474	-100
2016-2017	2	6	-4	369	64	17	17	467	543	-76
2017-2018	2	2	0	294	43	28	7	372	535	-163
2018-2019	1	2	-1	308	23	9	22	362	417	-55
2019-2020	1	4	-3	221	49	21	23	314	514	-200
Average	1	4	-3	308	36	17	17	378	497	-119









MBR0065 Page 1 of 1 9/9/2020 2:55:58AM